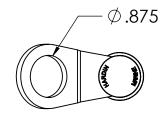
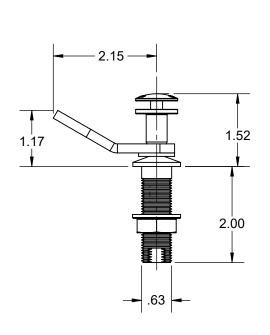
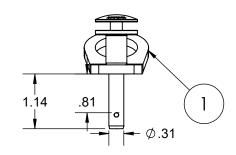
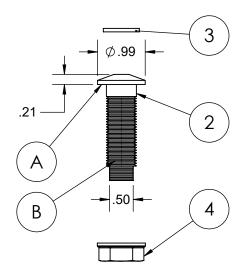
www.hardin-marine.com					
5/16 SOFT TOUCH PIN CLEAT					
MARINE 11 Industry Dr. Palm Coast, FL 32137 MARINE 386-445-2500 / FAX 386-445-1122	620-142324				
HARDIN 11 Industry Dr. Palm Coast Fl 32137	PART NO.				

1	ITEM NO.	PART NUMBER	DESCRIPTION	QTY.
	1	620-142325	5/16 SOFT TOUCH QUICK RELEASE PIN	1
	2	620-142233	BASE, 5/16 PIN CLEAT	1
	3	90031AN-STPL	WASHER, NYLON - 5/16	1
	4	620-142236	NUT, 5/16 PIN CLEAT	1









INSTALLATION INSTRUCTIONS:

- 1) DRILL \emptyset 5/8 HOLE. 2) APPLY 5200 MARINE SEALANT UNDER THE HEAD OF #2 BASE, FIG.A.
- 3) INSTALL BASE INTO THE HOLE
 4) APPLY ANTI SEIZE TO THE THREADS, FIG. B.
 5) INSTALL #4 NUT. HOLD THE BASE IN PLACE
- USING A 1/2 WRENCH. TIGHTEN NUT WITH 13/16 WRENCH.