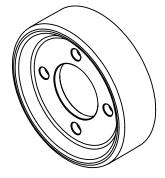
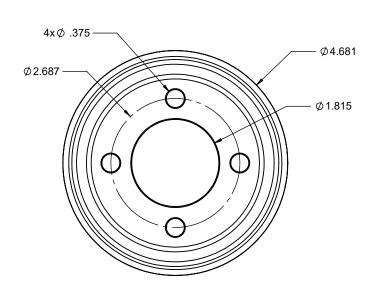
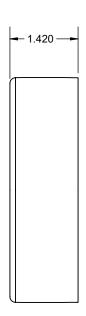
421-230

PULLEY, MERCURY 496 CIRCULATION PUMP

www.hardin-marine.com







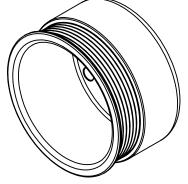
COMES IN BOTH 421-225 & 421-226 KITS.

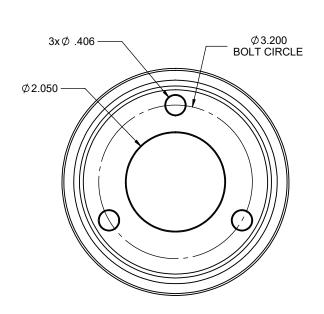
421-231

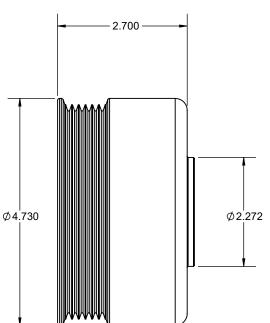
TITLE:

PULLEY, CRANK - MERCURY 496

www.hardin-marine.com








COMES IN BOTH 421-225 & 421-226 KITS.

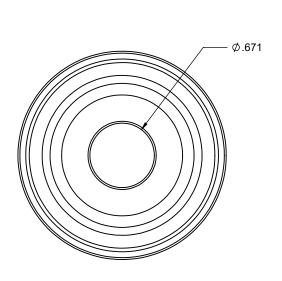
421-235

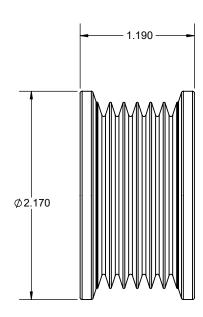
TITLE:

PULLEY, ALTERNATOR - MERCURY 496

www.hardin-marine.com







COMES IN BOTH 421-225 & 421-226 KITS.

421-238

TITLE:

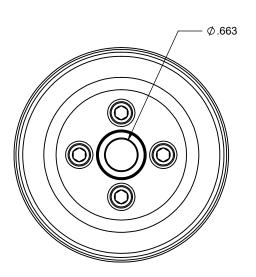
MERCURY 496 POWER STEERING PULLEY AND 17MM HUB.

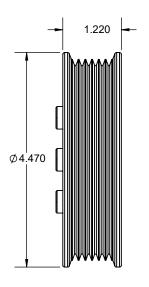
www.hardin-marine.com

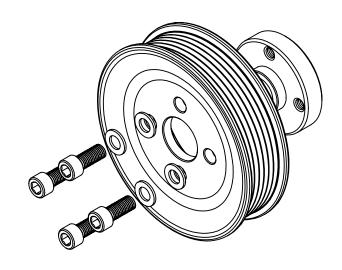
FITS

- * 496 MAG BASE & HO: 0W310000 & UP.
- * 496 MAG EC BASE & HO: 1A066164 thru 1A350440.
- * 496 HO BRAVO: 1G4000000 & UP.
- * 8.2 MAG BASE & HO: 1S351597 & UPS.
- * 8.2 MAG EC BASE & HO: 1A350240 & UP.

COMES IN 421-226 KIT







WARNING:

DO NOT PRESS THE PULLEY HUB ON TO THE POWER STEERING SHAFT. THE HUB NEEDS TO BE PULLED ON THE SHAFT USING A GM POWER STEERING PULLEY INSTALLER. USE RED LOCTITE ON THE BOLTS AND TORQUE TO 20 FT. LBS.