HARDIN MARINE

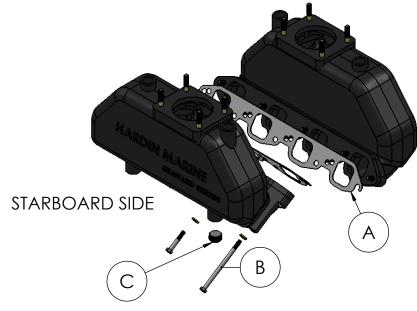
11 Industry Dr. Palm Coast, FL 32137 386-445-2500 / FAX 386-445-1122

PART NO. 620-38060

TITI F

SEAWARD 496 MANIFOLD INSTALLATION

www.hardin-marine.com



INSTALLATION INSTRUCTIONS:

1) MAKE SURE CYLINDER HEAD EXHAUST MOUNTING SURFACE IS FREE OF KNICKS AND ANY OLD GASKET MATERIAL IS REMOVED. SEALANT IS NOT REQUIRED ON THE 300-1413 GASKETS. FIG. A.

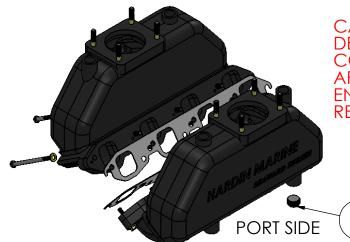
2) THE PORT AND STARBOARD MANIFOLDS ARE THE SAME PART AND CAN BE USED ON EITHER SIDE OF THE ENGINE.
3) INSTALL MANIFOLDS WITH THE SUPPLIED 8MM BOLTS AND WASHERS. APPLY ANTI-SIEZE TO 8MM MOUNTING BOLTS, FIG.B. TORQUE TO 20 FT. LBS..

4) APPLY LIQUID PIPE THREAD SEALANT TO THE SUPPLIED 540-222999 3/4 NPT PIPE PLUGS.

5) FIG. C SHOWS STARBOARD SIDE PIPE PLUG GOES INTO THE FRONT OF THE MANIFOLD. REMOVE YOUR ORIGINAL MERCURY FITTING AND INSTALL INTO THE REAR PORT. SEE PICTURES 9 & 10 THAT SHOWS HOW TO CUT YOUR ORIGINAL HOSE AND INSTALL THE HOSE EXTENSION WE SUPPLY.

6) FIG. D SHOWS PORT SIDE PIPE PLUG GOES INTO THE REAR OF THE MANIFOLD. REMOVE YOUR ORIGINAL MERCURY FITTING AND INSTALL IN THE FRONT PORT. SEE PICTURES 7,8 & 14 THAT SHOWSHOW TO CUT AND INSTALL THE DUMP VALVE HOSE EXTENSION.

7) GO TO 620-38087 TAILPIPE INSTRUCTIONS TO CONTINUE THE INSTALLATION.



CAUTION** HARDIN MARINE MANIFOLD SYSTEMS ARE DESIGNED FOR USE ON ENGINES WITH FULL TIME CONSTANT WATER CIRCULATION AT ALL TIMES. NOTE** AFTER APPROXIMATELY 2-5 HOURS USE OR NUMEROUS ENGINE HEAT CYCLES ALL HARDWARE MUST BE RETORQUED AND OR TIGHTENED.

HARDIN 11 Industry Dr. Palm Coast, FL 32137 MARINE 386-445-2500 / FAX 386-445-1122

PART NO. 620-38060

TITI F:

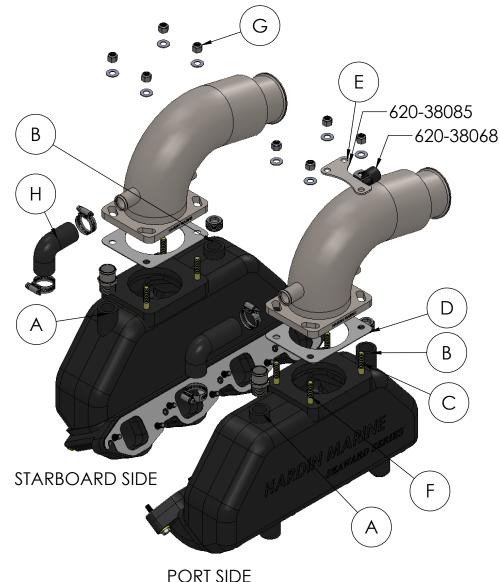
SEAWARD 496 RISER INSTALLATION

www.hardin-marine.com

INSTALLATION INSTRUCTIONS:

- 1) APPLY LIQUID THREAD SEALANT TO THE SUPPLIED HOSE BARB FITTING & 3/4 NPT PIPE PLUGS.
- 2) INSTALL 1" HOSE BARB FTTINGS INTO FRONT OF THE MANIFOLDS, FIG. A.
- 3) INSTALL 3/4NPT PIPE PLUGS INTO THE REAR OF THE MANIFOLDS, FIG.B.
- 4) APPLY ANTI-SIEZE TO THE 8 STUDS, FIG. C.
- 5) SLIDE GASKETS OVER STUDS, FIG. D. DO NOT USE SÉALANT ON THE GASKETS.
- 6) INSTALL RISERS.
- 7) ON THE PORT SIDE RISER. INSTALL 620-38085 COMPUTER ADAPTER OVER THE REAR STUDS. MAKE SURE THE 3RD HOLE IS INBOARD MOUNTED, FIG. E.
- 8) INSTALL THE 620-38068 CUSHION CLAMP OVER THE REAR OUTSIDE SIDE, FIG. C.
- 9) THE STOCK OIL FILTER BRACKET, NOT SHOWN, WILL SLIDE OVER THE PORT SIDE FRONT STUDS, FIG. F. 10)INSTALL WASHERS AND NUTS, FIG. G. TORGUE TO 30 FT. LBS...
- 11) INSTALL JUMPER HOSE AND HOSE CLAMPS. STÁRBOARD SIDE IS SHORTER HOSE, FIG. H.

CAUTION** HARDIN MARINE MANIFOLD SYSTEMS ARE DESIGNED FOR USE ON ENGINES WITH FULL TIME CONSTANT WATER CIRCULATION AT ALL TIMES. NOTE** AFTER APPROXIMATELY 2-5 HOURS USE OR NUMEROUS ENGINE HEAT CYCLES ALL HARDWARE MUST BE RETORQUED AND OR TIGHTENED.



SEE PIC#1 SHIFT RELOCATION BRACKET PART NUMBER 620-38086











SEE PIC #3 ECU SUPPORT BRACKET PART NUMBER 620-38085

SEE PICTURES 7,8 & 14 PORT SIDE DUMP VALVE MUST CUT HOSE TO FIT




SEE PICTURES 9 & 10


STARBOARD SIDE WATER INLET HOSE EXTENSION






































HARDIN
MARINE
11 Industry Dr. Palm Coast, FL 32137
386-445-2500 / FAX 386-445-1122

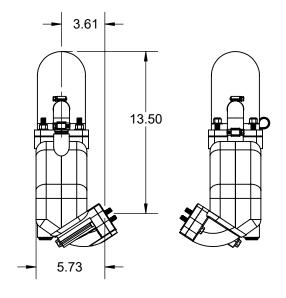
PART NO.

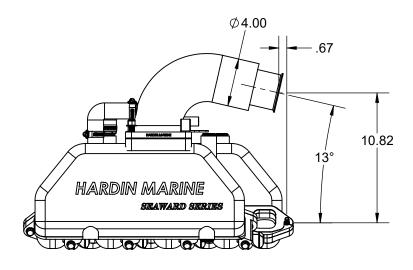
620-38060

TITLE:

SEAWARD 496 MANIFOLDS WITH STD HEIGHT RISERS

www.hardin-marine.com



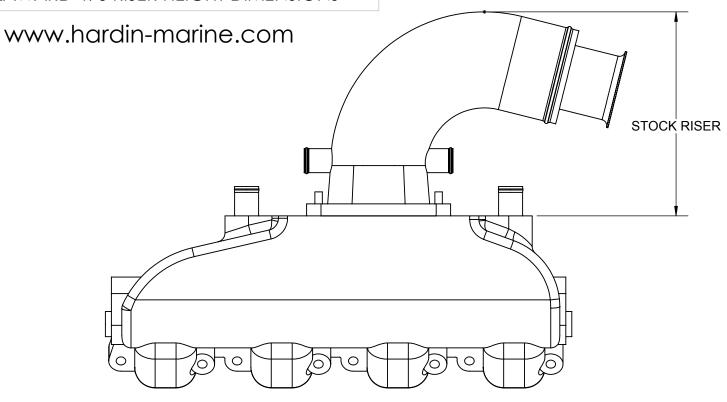


HARDIN

11 Industry Dr. Palm Coast, FL 32137 386-445-2500 / FAX 386-445-1122 PART NO. 620-3806X

TITLE:

SEAWARD 496 RISER HEIGHT DIMENSIONS



MEASURE FROM RISER FLANGE TO TOP OF RISER AS SHOWN. THE CHART BELOW SHOWS THE MERCURY HEIGHT AND THE SEAWARD KIT TO ORDER.

MERCURY RISER HEIGHT	SEAWARD KIT NUMBER	DESCRIPTION
8-1/2	620-38060	MANIFOLDS & STD HEIGHT RISERS
10-1/2	620-38061	MANIFOLDS & 2" TALLER RISERS
14-1/2	620-38062	MANIFOLDS & 6" TALLER RISERS
16-1/2	620-38063	MANIFOLDS & 8" TALLER RISERS

THIS DRAWING IS CONFIDENTIAL AND IS SUPPLIED ON EXPRESS CONDITION THAT IT SHALL NOT BE LENT, COPIED OR DISCLOSED TO ANY OTHER PURPOSE WITHOUT WRITTEN CONSENT OF HARDIN MARINE INC.. BREACH OF THIS CONTRACT WILL HOLD AND IT'S PRINCIPALS LIABLE FOR LOSS AND DAMAGES.