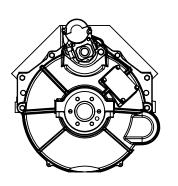
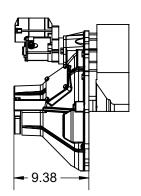
HARDIN 11 Industry Dr. Palm Coast, FL 32137 MARINE 386-445-2500 / FAX 386-445-1122	PART NO. 620-91150			
TITLE:  3 POINT CHEVY BELLHOUSING				

## www.hardin-marine.com

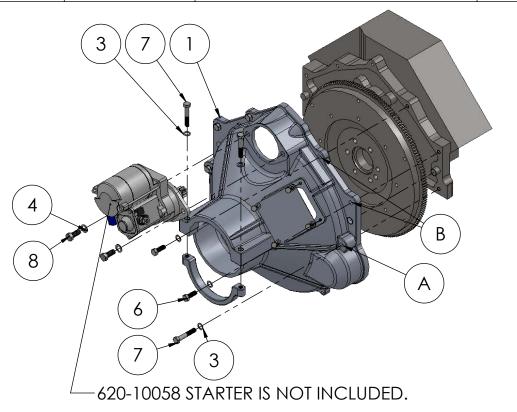
## INSTALLATION INSTUCTIONS:

- 1) DESIGNED TO BE USED WITH RING GEAR OR BOTTOM MOUNT FLYWHEEL.
- 2) STARTER CAN BE MOUNTED ON BELLHOUSING, AS SHOWN, OR ON THE BLOCK.
- 3) SLIDE BELLHOUSING OVER THE DOWEL PINS ON THE ENGINE BLOCK.
- 4) INSTALL (2)90037C200HHS BOLTS AND WASHERS IN THE LOWEST HOLES ON BOTH SIDE OF THE BELLHOUSING, FIG. A.
- 5) INSTALL (4)90037C100HHS BOLTS AND WASHERS INTO THE REAMING HOLES IN BELLHOUSING, FIG.B.
- 6) TORQUE ALL THE 3/8 BELLHOUSING BOLTS TO 30-35 FT. LBS..
- 7) INSTALL STARTER INTO BELLHOUSING USING (2)90043C100HHS BOLTS AND WAHSERS. TORQUE TO 35-40 FT. LBS...
- 8) INSTALL 150-S15380 STRAP UNDERNEATH THE JET DRIVE BEARING CAP. MAKE SURE THE EXISTING 150-S01449 RUBBER MOUNT RING IS IN PLACE. INSTALL (2)90037C200HHS BOLTS AND WASHERS FROM THE TOP. TORGUE TO 25-30 FT. LBS...
- 9) INSTALL 620-91146 INSPECTION COVER USING THE (4)90025C075HHS BOLT AND WASHER. TORQUE TO 100-110 IN. LBS..





ITEM NO.	PART NUMBER	DESCRIPTION	QTY.
1	620-91150	BELLHOUSING, 3 POINT	1
2	90025AN-STSS	WASHER, 1/4 AN	4
3	90037AN-STSS	Washer, 3/8 an	8
4	90043AN-STSS	WASHER, 7/16AN	2
5	90025C075HHS	BOLT, HHCS, 1/4-20 x .75	4
6	90037C100HHS	BOLT, HHCS, 3/8-16x1.00	4
7	90037C200HHS	BOLT, HHCS, 3/8-16x2.00	4
8	90043C100HHS	BOLT, HHCS, 7/16-14 x 1.00	2
9	150-\$15380	STRAP, 3 POINT BELLHOUSING	1
10	620-91146	COVER, INSPECTION	1



THIS DRAWING IS CONFIDENTIAL AND IS SUPPLIED ON EXPRESS CONDITION THAT IT SHALL NOT BE LENT, COPIED OR DISCLOSED TO ANY OTHER PERSON OR USED FOR ANY OTHER PURPOSE WITHOUT WRITTEN CONSENT OF HARDIN MARINE INC.. BREACH OF THIS CONTRACT WILL HOLD ........ AND IT'S PRINCIPALS LIABLE FOR LOSS AND DAMAGES.

PART NO. HARDIN 11 Industry Dr. Palm Coast, FL 32137 MARINE 386-445-2500 / FAX 386-445-1122 620-91150 TITLE: 3 POINT CHEVY BELLHOUSING STARTER DIMENSIONS 1.85 DISTANCE FROM STARTER www.hardin-marine.com MOUNTING FACE TO RING GEAR 1.75 620-10058 STARTER. DISTANCE FROM MOUNTING **FACE TO PINION GEAR** 

THIS DRAWING IS CONFIDENTIAL AND IS SUPPLIED ON EXPRESS CONDITION THAT IT SHALL NOT BE LENT, COPIED OR DISCLOSED TO ANY OTHER PERSON OR USED FOR ANY OTHER PURPOSE WITHOUT WRITTEN CONSENT OF HARDIN MARINE INC., BREACH OF THIS CONTRACT WILL HOLD ........ AND IT'S PRINCIPALS LIABLE FOR LOSS AND DAMAGES.

DESIGNED TO BE USED WITH RING GEAR

**SECTION A-A** 

OR BOTTOM MOUNT FLYWHEEL.-